Standard Features:

Patented weight balanced mechanism Monofilament elastic webbing suspension Premium high-density, high-resiliency molded foam seat cushion encased in down

Down encased cushioning

Semi-attached back cushion

Tight seat cushion

Double-needle top-stitch with thick thread

Manual articulating headrest

Lifetime warranty on frame and suspension

Quick-ship delivery

Ten year warranty on mechanism

Options:

Disc base available in Natural Walnut or Brushed Metal

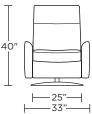
Four star base available in Antique Brass, Burnished Bronze. Natural Walnut or Polished Nickel

Please use actual leather, fabric, Crypton®, Sunbrella® and Ultrasuede® swatches when specifying furniture as the colors shown may vary due to the printing process.

Note: Patterned fabrics not suggested for this style.

Wall Clearance: ST - 14", LG - 16", XL - 18"

ONT-CHR-XL



ONT-CHR-XL

├—25"──

--33"-

ONT-CHR-XL

ONT-CHR-XL

Overall

Depth —

Seat

⊢ Depth ⊣

→ Seat Height

18"

Height

22"

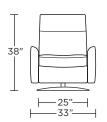
39"

Overall

Height

40"

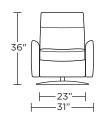
ONT-CHR-LG



ONT-CHR-LG

38"

ONT-CHR-ST



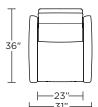
ONT-OTO-ST



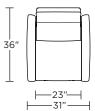
ONTARIO

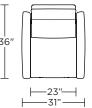
ONT-OTO-ST





ONT-CHR-ST







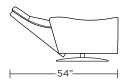
ONT-OTM-ST

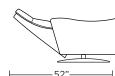
ONT-OTM-ST

ONT-CHR-LG

├—25"──

—33"–

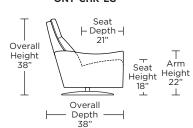




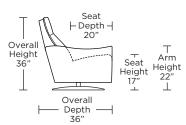
ONT-CHR-ST



ONT-CHR-LG



ONT-CHR-ST



Scale: 1/4 inch = 1 foot All dimensions are approximate and subject to change. Specify components from the sitting position.

V.06.25.20