Standard Features:

Patented weight balanced mechanism Monofilament elastic webbing suspension

Premium high-density, high-resiliency molded foam seat cushion encased in down

Down encased cushioning

Buttonless tufted back and seat cushion

Semi-attached back cushion

Tight seat cushion

Single-needle top-stitch with thick thread

Manual articulating headrest

Lifetime warranty on frame and suspension

Quick-ship delivery

Ten year warranty on mechanism

Options:

Disc base available in Natural Walnut or **Brushed Metal**

Four star base available in Antique Brass, Burnished Bronze, Natural Walnut or Polished Nickel

Please use actual leather, fabric, Crypton[®], Sunbrella[®] and Ultrasuede[®] swatches when specifying furniture as the colors shown may vary due to the printing process.

Note: Patterned fabrics not suggested for this style.

Wall Clearance: ST - 14", LG - 16", XL - 18"



CMO-CHR-XL

-34"-

CMO-CHR-XL

-34"—

40'

39'



CMO-CHR-LG

-34"-

CMO-CHR-LG

54"

⊢ Depth –

21"

Overall

– Depth –

38"

Seat

Height

18"

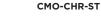
23"

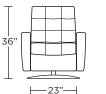
 \perp

-34"—

38"

38'





—32"— CMO-CHR-ST

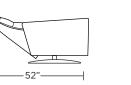




15'

CMO-OTM-ST

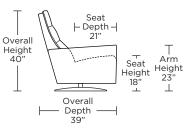
CMO-CHR-ST

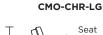


20 -22"-

Т 56"

CMO-CHR-XL



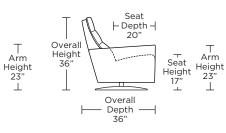


Overall

Height

38"

CMO-CHR-ST



Scale: 1/4 inch = 1 foot All dimensions are approximate and subject to change. Specify components from the sitting position.



сомо

CMO-OTO-ST



CMO-OTO-ST



CMO-OTM-ST